# **Schools Financial Benchmarking**

## **Benchmarking charts**

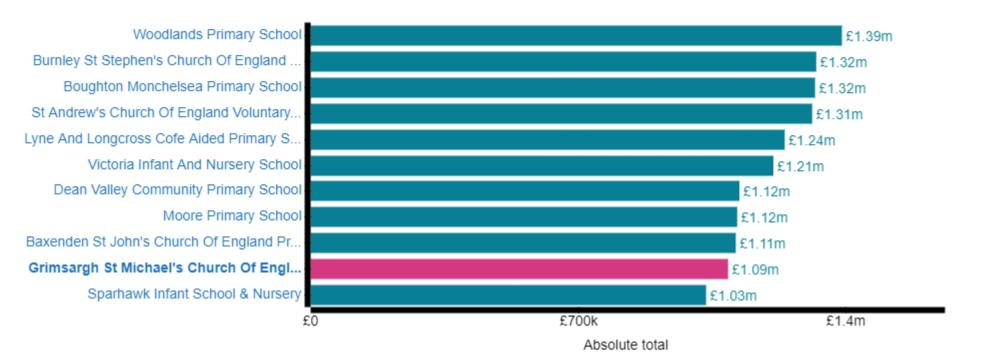
Comparing Grimsargh St Michael's Church of England Primary School to schools matching your chosen characteristics. Ba

Show grouping: Total income

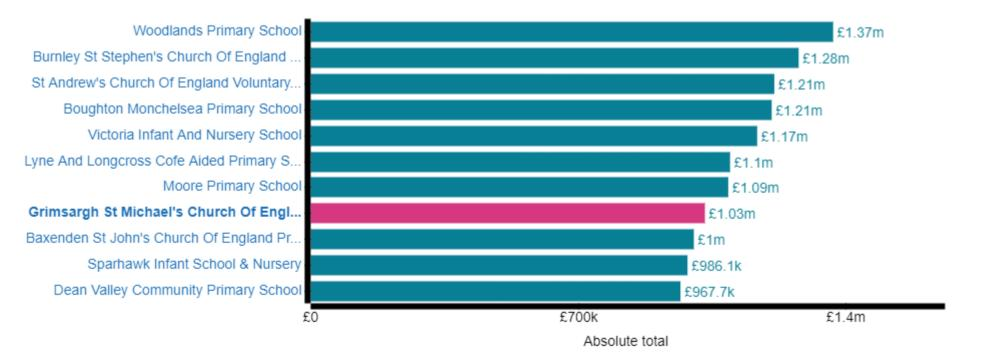
Show value: Absolute total

The data below is from the latest year available. For maintained schools this is 2022 - 2023, academies from 2021 / 2022

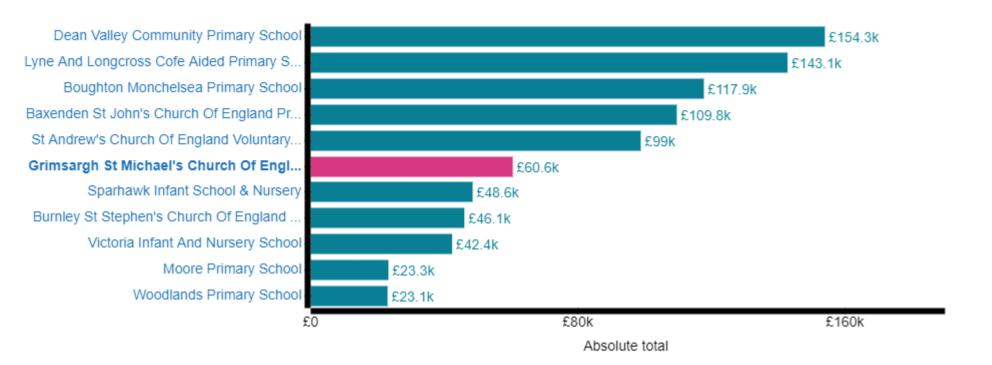
#### **Total income**



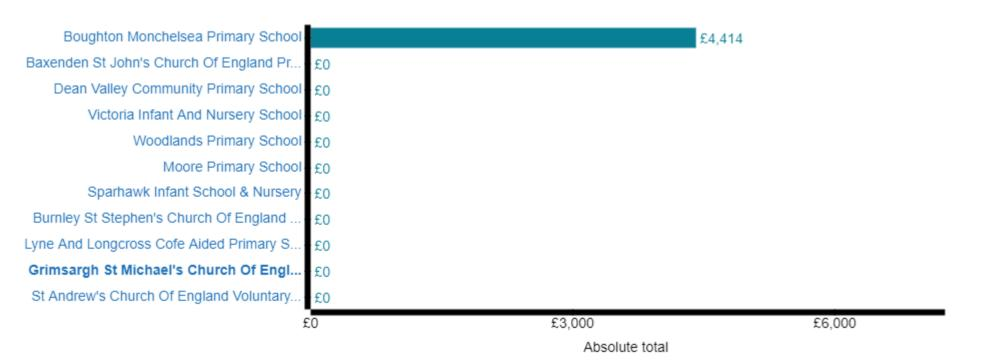
#### **Grant funding total**



#### **Self-generated funding total**



### Direct revenue financing (capital reserves transfers)



This benchmark was created using the following criteria.

Characteristic	Default school value	Comparison criteria
Finance type	Maintained	Maintained
Number of pupils	206	206 - 206
School phase	Primary	Primary
Urban / rural location	Urban and city	Urban and city
Within your local authority	-	No