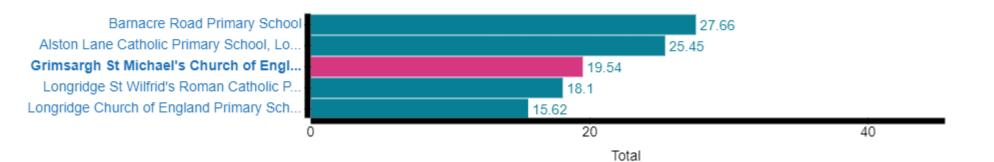
Schools Financial Benchmarking

Benchmarking charts

Show value: Total

The data below is from the latest year available. For maintained schools this is 2022 - 2023, academies from 2021 / 2022

School workforce (Full Time Equivalent)



Total number of teachers (Full Time Equivalent)



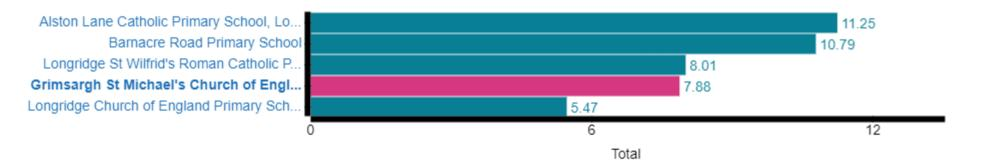
Teachers with Qualified Teacher Status (%)



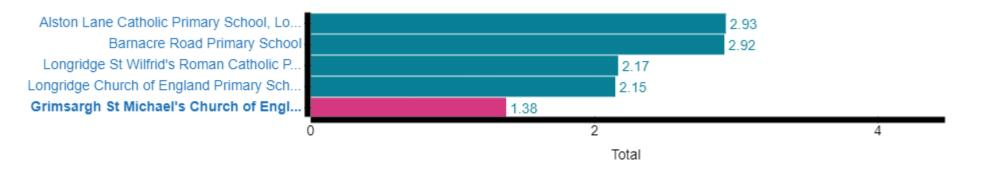
Senior leadership (Full Time Equivalent)



Teaching assistants (Full Time Equivalent)



Non-classroom support staff - excluding auxiliary staff (Full Time Equivalent)



Auxiliary staff (Full Time Equivalent)



School workforce (headcount)

